


Research on risk perceptions, gender and age


- O Variation in risk perceptions among different groups
- O Social constructions:
 - Norms
 - Ideologies
 - Power, privilige and marginalisation
- O Intersection of gender and age reveals complex relationships





Intersectionality

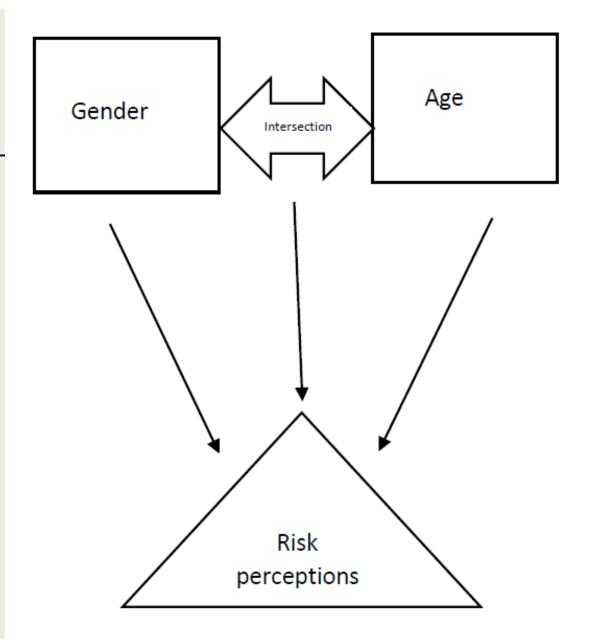
- Social structures
- O Social locations and risk perceptions
- O The impact of social systems and contexts





Research model

- O H1: Gender has an impact on risk perceptions
- O H2: Age has an impact on risk perceptions
- O H3: The interaction between gender and age has an impact on risk perceptions





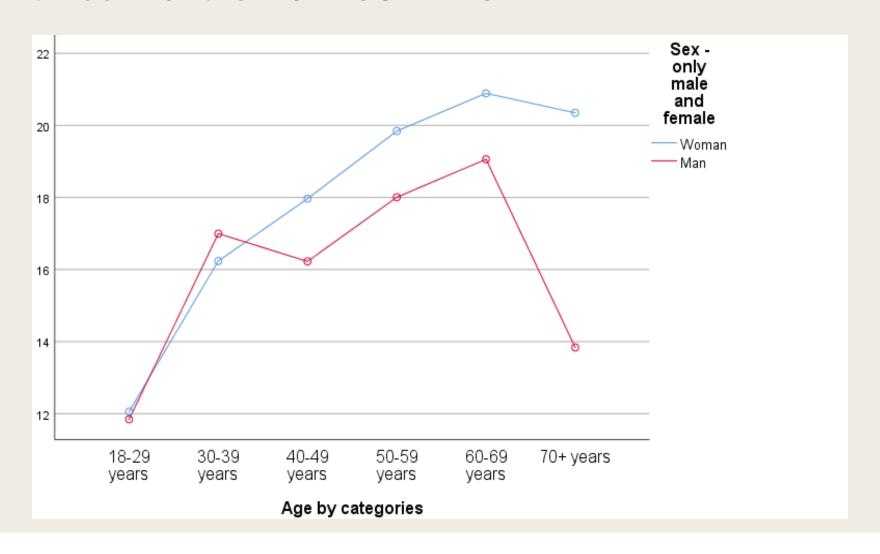
Sample







Percent chance of being hospitalised the next three months from COVID19





Personal health risk Getting hospitalised from COVID Dying from COVID Here than elsewhere Personal health risk Health services overstretch Health services overstretch Health services overstretch Situation Personal here than elsewhere Personal hospitalised from COVID Health services overstretch Health services overstretch Situation Personal here than elsewhere Personal here than economic community solidarity Personal here than elsewhere Personal here than elsewhere Personal here than economic community solidarity Personal here than elsewhere Personal here than economic community solidarity Personal here than elsewhere Personal here than economic community solidarity Personal here than elsewhere Personal here than economic community Personal here than elsewhere Personal here than economic community Personal here t		Personal	and publ	ic health	risk		Economic risk		Societal risk		
Gen030 (.370) -1.876 (.004) -1.327(.032)103 (.002)270 (.000) -1.210 (.178)238 (.000)148 (.000)129 (.000)172 (.000)			hospitalised	COVID than	here than	services	financial	economic	community	in	missing
	Age	.018 (.000)	.159 (.000)	.199 (.000)	003 (.014)	.001 (.518)	199 (.000)	.001 (.926)	004 (.013)	003 (.016)	.002 (.170)
			-1.876 (.004)	-1.327(.032)	103 (.002)	270 (.000)	-1.210 (.178)	238 (.000)	148 (.000)	129 (.000)	172 (.000)
Int006 (.002)107 (.004)139 (.000)001 (.785)002 (.267)110 (.034)005 (.007)001 (.746) .000 (.998)003 (.089)	Int.	006 (.002)	107 (.004)	139 (.000)	001 (.785)	002 (.267)	110 (.034)	005 (.007)	001 (.746)	.000 (.998)	003 (.089)
R ² .060 .009 .015 .006 .015 .025 .014 .009 .007 .006	R ²	.060	.009	.015	.006	.015	.025	.014	.009	.007	.006

Discussion

- O Gender roles
- Social expectations
- O Masculinity vs feminity
- O Life situation
- O Risk perceptions and risk communication





Implications

- O Risk as a social construct
- O Politicisation of risk
- O Risk and decision making competence

